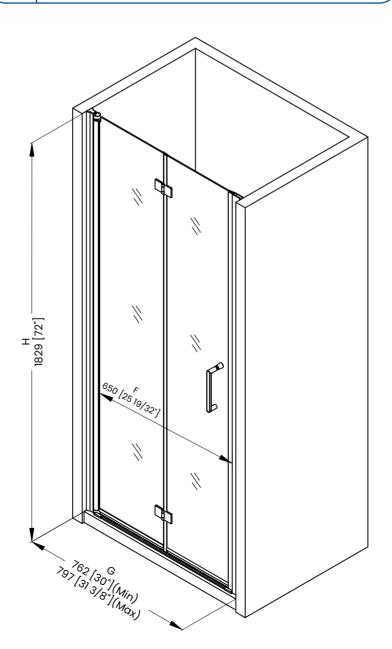
## DIMENSIONS





	Measurements
Α	Distance Between Handle Holes
В	Handle Length
с	Distance Between Handle Holes To The Side
D	Distance Between Handle Holes To The Bottom
F	Door Opening
G	Min/Max Shower Door Width Max Out Of Plumb Adjustment: 1 3/8"
н	Shower Door Height
J	Walk Through Opening Height



Measurements provided are in mm and inches.

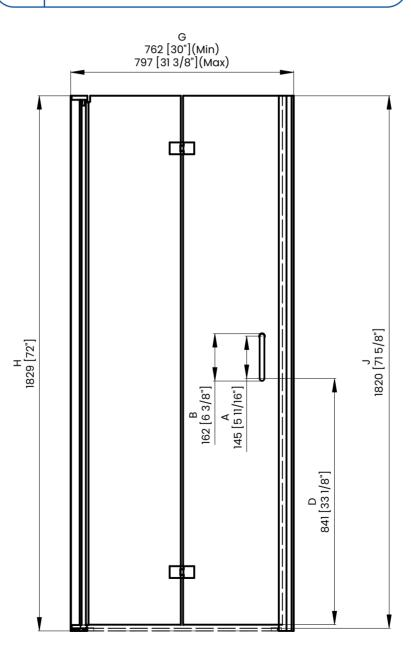


## DIMENSIONS





	Measurements
Α	Distance Between Handle Holes
в	Handle Length
с	Distance Between Handle Holes To The Side
D	Distance Between Handle Holes To The Bottom
F	Door Opening
G	Min/Max Shower Door Width Max Out Of Plumb Adjustment: 1 3/8"
н	Shower Door Height
C	Walk Through Opening Height



Measurements provided are in mm and inches.

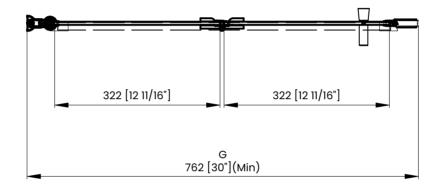


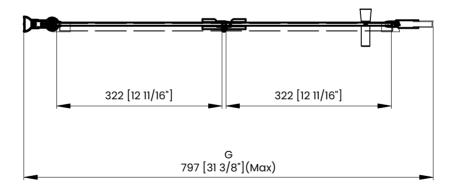
## DIMENSIONS





	Measurements
Α	Distance Between Handle Holes
в	Handle Length
С	Distance Between Handle Holes To The Side
D	Distance Between Handle Holes To The Bottom
F	Door Opening
G	Min/Max Shower Door Width Max Out Of Plumb Adjustment: 1 3/8"
н	Shower Door Height
J	Walk Through Opening Height





Measurements provided are in mm and inches.